

# Revalidation and Exchange Manual

#### **NOTICE**

NO PART OF THIS DOCUMENT MAY BE REPRODUCED, STORED IN A RETRIEVAL SYSTEM OR TRANSMITTED, IN ANY FORM OR BY ANY MEANS - ELECTRONIC, MECHANICAL, GRAPHIC, PHOTOCOPYING, RECORDING OR OTHERWISE WITHOUT THE PRIOR WRITTEN CONSENT OF WORLDSPAN BENELUX.

Web: www.benelux.travelportservices.com

July, 2010

# INDEX

INDEX	3
INTRODUCTION	4
DEFINITIONS	5
GENERAL RULES FOR REROUTING	8
REVALIDATION	10
STEPS TO EXCHANGE / RE-ISSUE A TICKET	13
EXCHANGE TICKETING	15
PRICE PNREVEN OR UNEVEN EXCHANGE BEFORE DEPARTURE	15 16
EVEN EXCHANGE - NO ADDITIONAL COLLECTION - SAME CURRENCY	17
EVEN EXCHANGE – NO ADDITIONAL COLLECTION – DIFFERENT CURRENCYUNEVEN EXCHANGE – ADDITIONAL COLLECTION – SAME CURRENCY	19
UNEVEN EXCHANGE – ADDITIONAL COLLECTION – DIFFERENT CURRENCYEXCHANGE TICKETING EXAMPLES	21
AGENT REFUND VOUCHER RESULTING FROM TICKET EXCHANGE	24
ELECTRONIC TICKET EXCHANGE REVERSE	27

# INTRODUCTION

This course is developed for professionals working with Worldspan. After this course the students should be able to re-issue or exchange e-tickets when necessary.

The structure of this book will be as follows:

- General information regarding re-issue / exchange.
  - General rules for re-issue / exchange.
- General procedures of re-issuance / exchanges in Worldspan.

Steps to be taken in Worldspan to re-issue / exchange a ticket.

Different scenarios.

Examples will be given of the most frequent situations will be explained.

# **DEFINITIONS**

#### Introduction.

It is a common practice that passengers want to change their flight(s). If a passenger changes flights, a ticket must be revalidated, exchanged or re-issued.

There are strict IATA rules governing the exchange procedure. **This course deals with the way to issue the document, not the rules concerning re-issue procedures.** For the explanation, though, it is necessary to explain some of the concepts.

#### Rebooking and Revalidation.

A **Rebooking** is a change of reservation that does not require the re-issue or exchange of the original ticket. The ticket must be 'updated' to the new situation. This is called a **Revalidation**. The ticket-number remains the same.

It is only possible to revalidate a ticket when there is a change of:

- flight-number,
- date of travel,
- status code or,
- flight-timings.

A revalidation is not allowed if there is a change in: fare, route, class of service, change fee, etc. Some airlines do not allow revalidations. In those cases a ticket needs to be exchanged or reissued.

Make the entry **INFOET9W0** to check if a revalidation is allowed for Jet Airways.

The table below shows Jet Airways does not allow a revalidation.

> ELECTRONIC TICKETING	G - JET AIRWAYS INFO ET9WO
E-TICKETING FUNCTIONS/GUIDELI	NES
BULK TICKETING FARES	YES
CLAIM PNR	NO
E-TICKET EXCHANGE	YES
E-TICKET HISTORY	NO
E-TICKET REFUND	YES
E-REVERSE EXCHANGE/REFUND	NO
E-TICKET VOID	YES
ETR DISPLAY MIN/MAX	07DAYS/13 MONTHS
FORMS OF PAYMENT	CA-Y CC-Y CK-Y GR-Y MS-Y SGR-Y
	UN-N NR-N AG-N DP-N
GROUP PNR	YES
MAXIMUM NAMES PER TRANSACTION	9
OPEN SEGMENTS	NO
PASSIVE SEGMENTS	YES SEE >INFO OALRLOC(
RESTRICTED PTC*S	YES INS
REVALIDATION	NO
MAXIMUM SEGMENTS PER TICKET	16 INCLUDING ARNKS
IT FARES	YES
INTERLINE TICKETING	YES SEE >4G/TA*9W-E(

- Some airlines automatically revalidate an e-ticket after changing the flights, even in case when a re-issue or exchange needs to be done! The travel agent still has to exchange / re-issue the original ticket.
- Some airlines allow a revalidation in case of a rebooking with a change fee. In these cases the change fee needs to be collected by MCO. First issue the MCO, mention the MCO number in the new ticket including the 'reason for issue' and revalidate the ticket.

Worldspan

#### Exchange.

If a ticket needs to be changed before departure and a revalidation cannot be done, the ticket needs to be exchanged. The origin must remain the same, but the departure dates can be changed. The departure of the new ticket must take place within one year after original issue. The applicable fares will be the fares on the <a href="new issue date">new issue date</a>. The new ticket will be valid one year from the new date of departure.



Above is an IATA rule. Always check penalties of airlines. Their rules can be different!

#### Reissue.

If a passenger wants to change his ticket after departure and a revalidation cannot be done, the ticket needs to be re-issued. The applicable fares will be the fares on the <u>original issue date</u>.



Above is an IATA rule. Always check penalties of airlines. Their rules can be different!

#### Upgrade.

An upgrade is a change to a higher fare, except when the higher fare is a consequence of a change of season, day / time restrictions, stopover fees and other related charges to the original fare. An upgrade can be done per fare component, but of course the combinations must be checked. Normally upgrades are necessary because the original class is not available anymore, or because the original fare is not applicable anymore.

# GENERAL RULES FOR REROUTING

#### Changes before departure / exchange:

In case of a change before departure the fare has to be recalculated from the point of origin of the journey. The point of origin may never be changed. The original fare must allow a change or rerouting. If not, the ticket cannot be changed.

Breakpoints can be changed to the new situation.

#### Change after departure / re-issue:

If a rerouting takes place at or after a fare break point the new fare will be recalculated from this fare construction point. This break point cannot be changed.

#### ETR1

I	TICE	KET 07490	10792572	EXCH!	ANGE/ANTONMR	248QSE/1P	/XBL	9984568
ı	CPN	FROM/TO	FLT	DATE	FBC	STATUS		
ı	1	AMSKUL	KL809	15MAY10	HLPX3NL	USED		
ı	2	KULSIN	SQ107	22MAY10	HLPX3NL	USED		
ı	3	SINAMS	KL836	28MAY10	HLPX3NL	OPEN FOR	USE	
ı								
ı	>E7	R VIEW 7	FICKET DA	( )				
	>E7	R DISPLA	AY HISTOR	( )				
	>E7	R VOID E	LECTRON:	( )				
	>EI	ECTRONIC	REFUND	( )				
	>E7	R REVALI	DATION	( )				

Or via >ETR VIEW TICKET DATA ( )

TKT NBR: 0	749010792	572	NAME:	EXCHANG	GE/AN	NTONN	IR				
ORIG/DEST:	AMS/AMS	NBR OF 7	rkts is	SSUED:	1	TTL	NBR	OF	SEGS:	03	
CP N FRM/					ST H					s	
O1- AMS K	UL KL	809 H 1	5MAY10	2055							
								15M	IAY :	F	
02-0 KUL S	IN SQ	107 K 22	ZMAY10	1025							
								221	IAY :	F	
03-0 SIN A	MS KL	836 H 28	BMAY10	0025							
					I	VV 28	MAY/	281	IAY -	0	
ER:NONENDO	**ENDORSEMENT/FARE CALCULATION** ER:NONENDO/FARE RESTR APPLY/										
FARE CALCU	LATION:				FARI	E CAL	C IN	DIC	ATOR:	9	
AMS KL KUL	619.7850	SIN KL .	AMS 619	9.78 19	3102	.16NU	C134	1.7	2 END	ROE	
.734131KL											
**FARE BREAKDOWN/FOP/TOUR CODE**											
*TKT FARE DATA* *AUDITOR*											
BASE: EUR	985.00	BASE:	EUR 9	985.00							
TAX: RN	14.59	TAX:	RN	14.59							
TAX: VV	2.00	TAX:	VV	2.00							
TAX: XT	262.71	TAX:	XT 2	62.71							
TTL: EUR	1264.30	TTL:	EUR 12	264.30							

Now passenger Exchange wants to change his return flight to Amsterdam. He now wants to leave from BKK to AMS. Since he has passed the construction point KUL, it is not allowed to change this construction point anymore. The fare needs to be recalculated from KUL.

If a different fare basis is used outbound as inbound, the combination paragraph needs to be checked. If the combination is not allowed, the whole journey needs to be upgraded to a higher fare.

# REVALIDATION

HELP ETREVAL, INFO ETREVAL

An Electronic Revalidation provides a means to notify the validating carrier when there is a change to an itinerary that does not affect the fare.

- If the fare does not change, but a change fee is applicable, the ticket cannot be revalidated.
- Worldspan does **not validate fare rules** when a revalidation is processed. It is the agent's responsibility to check the fares rules prior to processing a revalidation.
- Not all airlines provide the ability to perform Electronic Revalidations. Check the **INFOETxx0** airline pages.

Below is an example of a PNR, which was ticketed for travel from Brussels to Madrid. The passenger.

```
1P- M4QMOU

1.1REVALIDATION/ALEXMR*ADT

1 IB3207Y 12SEP SU BRUMAD HK1 0800 1020 /0 $ E

2 IB3208Y 12SEP SU MADBRU HK1 1945 2200 /0 $ E

P- 1.XBL REISBURO ZONNESTEEK 023-5673800 REF. SIMONE-T

T- 1.T/17MAY1316 1P/XBL/AA*E0759010792573

TKG FAX-AUTO PRICED FARE TYPE EX

FOP- 1.CA

G- 1.SSRTKNEIBHK1BRUMAD3207Y12SEP- 1.1 .0759010792573C1

2.SSRTKNEIBHK1MADBRU3208Y12SEP- 1.1 .0759010792573C2

**** ITEMS SUPPRESSED ****/DH/ETA/DR
```

The passenger now wants to return on 14 September, same class.

Step 1: Request the historical Fare Notes:

#### 4FBRUMAD17MAY1012SEP10-IB

↓ ↓Ticketing Date Departure date

Request the penalties: 4F.Rxx#PEN (xx = line number in Fares Display)



#### Step 2: Adjust de booking.

```
1P- M4QMOU

1.1REVALIDATION/ALEXMR*ADT

1 IB3207Y 12SEP SU BRUMAD HK1 0800 1020 /0 $ E

2 IB3208Y 14SEP TU MADBRU HK1 1945 2200 /0 $ E

P- 1.XBL REISBURO ZONNESTEEK 023-5673800 REF. SIMONE-T

T- 1.T/17MAY1316 1P/XBL/AA*E0759010792573

TKG FAX-AWAITING REPRICING FARE TYPE EX

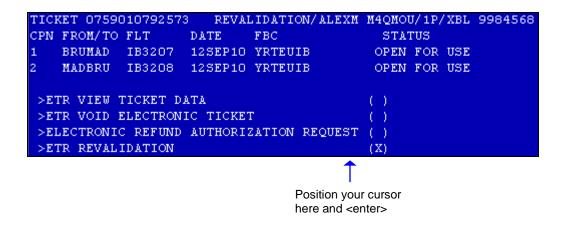
FOP- 1.CA

G- 1.SSRTKNEIBHK1BRUMAD3207Y12SEP- 1.1 .0759010792573C1

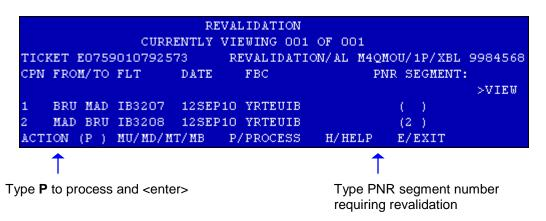
2.SSRTKNEIBHK1MADBRU3208Y12SEP- 1.1 .0759010792573C2

**** ITEMS SUPPRESSED ****/DH/ETA/DR
```

#### Step 3: Open the Electronic Ticket Record (\*ETA – ETRx)

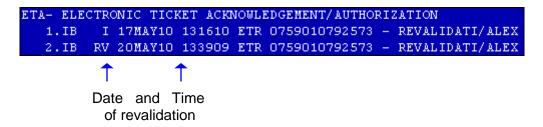


Step 4: Fill the coupon line with the correct segment number and process the revalidation.



#### REVALIDATION PROCESSED

The ETA is updated to reflect the flight coupon has been revalidated.



Types of Electronic Ticket Acknowledgement / Authorization

- I Original Issue
- E Exchanged /Reissued
- PR PrintedRF Refunded
- V Void
- XI Exchange Reverse
- RR Refund Reverse
- RV Revalidated

The ETR has been updated to the new situation.

```
TICKET 0759010792573 REVALIDATION/ALEXM M4QMOU/1P/XBL 9984568

CPN FROM/TO FLT DATE FBC STATUS

1 BRUMAD IB3207 12SEP10 YRTEUIB OPEN FOR USE

2 MADBRU IB3208 14SEP10 YRTEUIB OPEN FOR USE

>ETR VIEW TICKET DATA ()

>ETR VOID ELECTRONIC TICKET ()

>ELECTRONIC REFUND AUTHORIZATION REQUEST ()

>ETR REVALIDATION ()
```

- Some airlines automatically revalidate an e-ticket after changing the flights, even in case when a re-issue or exchange needs to be done! The travel agent still has to exchange / re-issue the original ticket.
- Some airlines allow a revalidation in case of a rebooking with a change fee. In these cases the change fee needs to be collected by MCO. First issue the MCO, mention the MCO number in the new ticket including the 'reason for issue' and revalidate the ticket.

# STEPS TO EXCHANGE / RE-ISSUE A TICKET

The following steps need to be taken to Exchange or Re-issue a ticket.

Only segments with the status '**OPEN**' in the e-ticket can be changed. In case of any other status, the airline must be contacted.

- Step 1: Retrieve the original fare, using the historical ticketing dates. For example: 4FAMSSIN09JUN1023JUL10-KL
- Step 2: Check the historical penalty and endorsement paragraphs (4F.R1#PEN).
- **Step 3:** If the Fare Notes allow the change, but the new fare / route is different or a change fee is applicable the ticket cannot be revalidated.
- **Step 4:** Book the new flights.
- **Step 5:** Cancel the original flights and save the booking file.
- Step 6: Use Rate Desk Pricing (RDP) to create the Ticketing Record.
  - 4/R Start Rate Desk Pricing
  - 4/X- Segments with transfer connections
  - 4/S- Segment Data for the new ticket:
  - 4/L- Fare Calculation for the new ticket
  - 4/RF Reissue Fare Information
  - 4/OD Origin and Destination Information
  - 4/ Store the new Ticket Record

Or

If the exchange is before departure an auto pricing can be made and the Ticketing record can be adjusted:

- 4P\*
- 4/@R
- **4/L-ADT-** Change the Fare Construction line. This can be copied from the ticket record (4\*). <u>Do not include the XT tax breakdown.</u>
- 4/RF-ADT-Change the Fare Data line.
- 4/OD Origin and Destination
- 4/ Store the new Ticket Record

- Step 7: Save the PNR (ER)
- Step 8: Exchange / Re-issue the ticket. Include the following information:
  - New Form of Payment
  - Type of Exchange, Even (EE) or Uneven (IE).
  - Exchange Document Information, Ticket (T), MCO (M), Other (O)
  - Original Issue
  - Original Document Number
  - Original Form of Payment

# **EXCHANGE TICKETING**

The process to perform an Electronic Exchange is almost identical to a Paper Exchange transaction. The main difference is the ticket entry. The start of the entry to issue an Electronic Ticket Exchange is EZE, a paper ticket exchange is EZT

Worldspan does not validate fare rules when an exchange ticket is processed. It is the agent's responsibility to check the fares rules prior to processing an exchange ticket.

#### PRICE PNR

HELP BSPEXCH

A ticketing record must be created in order to perform an exchange transaction. There are two possibilities to price the PNR:

- 1. Before departure: Auto quote the new route and adjust the Ticket Record via RDP. The ticket record becomes manually priced.
- 2. Before or after departure: Use Rate Desk Pricing to create the ticketing record.

#### EVEN OR UNEVEN EXCHANGE BEFORE DEPARTURE

**Example:** Passenger has not started his journey.

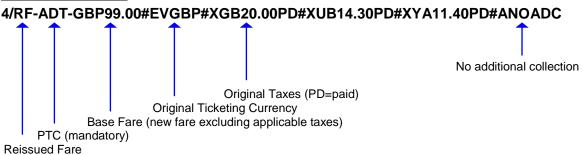
Auto price PNR for new entire journey.
 4P\*

- Open ticketing record (created in step 1).4/@R
- 3. Change the fare construction line this can be copied from the displayed ticket record (4\*) created using the Auto Price entry from step 1 <u>do not include XT tax breakdown.</u>

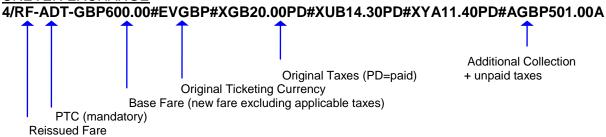
4/L- ADT- LON SK STO 77.25 SK LON 77.24 NUC154.49END ROE.64081SK

4. Change the fare data line for:

#### **EVEN EXCHANGE**



#### **UNEVEN EXCHANGE**



5. Origin and Destination

4/ODLONLON

6. Store new ticketing record

4/

#### **EVEN EXCHANGE - NO ADDITIONAL COLLECTION - SAME CURRENCY**

**Example:** Exchange ticket will be issued in the same currency as the original document. Original & exchange ticket issued in the NL, currency (EUR).

1. Start pricing

**4/R** 

2. Transfer connections

4/X-0

Segment details (fare basis, validity and baggage allowance)
 4/S-1/2-HWEEKNL#A#\*20K

**4.** Fare construction (linear format)

4/L- AMS AF PAR 125.99 AF AMS 125.99 NUC251.98 END ROE.734131 AF

5. Reissued Fare

4/RFEUR185.00#EVEUR#XCJ12.94PD#XRN14.52PD#XVV2.00PD#XFR15.36PD#XIZ1.00PD#XYQ60.00PD#ANOADC

Additional Collection (no additional)

Original Ticketing Currency
Base Fare (new fare excluding applicable taxes)

Reissued Fare

6. Origin and Destination4/ODAMSAMS

7. Store new ticketing record

1

#### **EVEN EXCHANGE – NO ADDITIONAL COLLECTION – DIFFERENT CURRENCY**

**Example:** Exchange ticket will be issued in a different currency from the original document. Original ticket issued in Germany, currency (EUR). Exchange ticket issued in the UK, currency (GBP).

1. Start pricing

4/R

2. Transfer connections

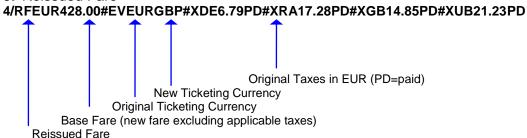
4/X-0

Segment details (fare basis, validity and baggage allowance)
 4/S-1/2-SBBRT#NV/31DEC#\*20K

**4.** Fare construction (linear format)

4/L-FRA BA LON 352.90 BA FRA 352.89 NUC705.79 END ROE1.7923 BA

Reissued Fare



#### **#XYQ32.00PDANOADC**



- 6. Origin and Destination4/ODFRAFRA
- Store new ticketing record

#### UNEVEN EXCHANGE – ADDITIONAL COLLECTION – SAME CURRENCY

**Example**: Exchange ticket will be issued in the same currency as the original document. Original & Exchange ticket issued in the UK, currency (GBP).

1. Start pricing

2. Transfer connections

4/X-0

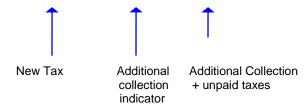
**3.** Segment details (fare basis, validity and baggage allowance) 4/S-1/2-B2#A#\*2PC

**4.** Fare construction (linear format)

4/L-LON BA NYC Q4.87 685.70AA LON Q4.87 685.70NUC1381.14END ROE.615424 BA

**5.** Reissued Fare (spaces shown below are for clarity only) 4/RFGBP850.00#EVGBP#XGB40.00PD#XUB14.30PD#XYQ81.00PD#XAY1.30PD#XUS15.20PD Original Tax (PD=paid) **Original Ticketing Currency** Base Fare (new fare excluding applicable taxes)

#### #XXA2.50PD#XXY3.50PD#XYC2.80PD#XXF2.30JFK4.5 #A GBP502.30A



6. Origin and Destination 4/ODLONLON

Reissued Fare

7. Store new ticketing record

#### **UNEVEN EXCHANGE – ADDITIONAL COLLECTION – DIFFERENT CURRENCY**

**Example:** Exchange ticket will be issued in a different currency from the original document. Original ticket issued in New York, currency (USD).

1. Start pricing

2. Transfer connections

4/X-2/4

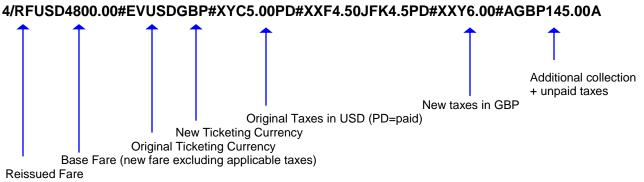
3. Segment details (fare basis, validity and baggage allowance)

4/S-1-YUA#NV/1JUL#\*2PC\*\*2/3-Y#\*2PC

**4.** Fare construction (linear format)

4/L-NYC UA LAX 1052.09UA LON Q5.00 2286.00UA NYC Q5.00 1452.00 NUC 4800.09END ROE1.00UA

5. Reissued Fare



**6.** Origin and Destination **4/ODNYCNYC** 

7. Store new ticketing record

4/

Once your PNR has been priced, the ticket can be issued. The ticketing command must include the following information:

- a) New Form of Payment
- b) **Type of Exchange**:

**EE** = Even Exchange

**IE** = Uneven Exchange

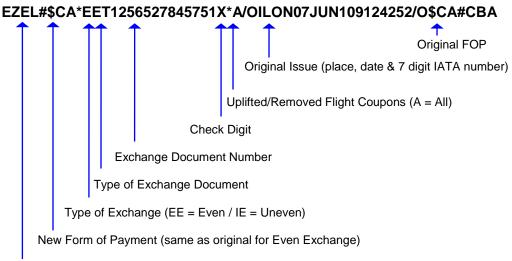
- c) **Exchange Document** Information:
  - T = Ticket (paper or electronic, 14 digits including check digit)
  - M = MCO Miscellaneous Charges Order (14 digits including check digit)
  - **O** = Other e.g. voucher (2-14 alpha/numeric characters)

Substitute the check digit with the letter X instead if unavailable.

- d) **Original Issue** Information (Date including year, city and IATA number seven digit)
- e) Original Document Number (only if its not first reissue)
- f) Original Form Of Payment (if original Form Of Payment is Agent Non Ref, this will show as CASH in the Electronic Ticket Record (ETR))

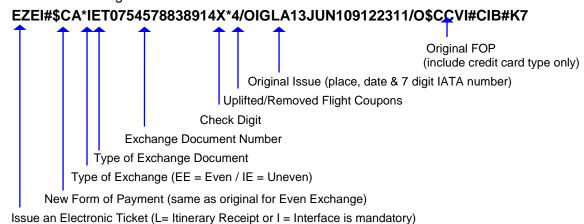
#### Ticketing examples:

1. Even Exchange with Itinerary Receipt

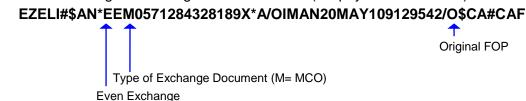


Issue an Electronic Ticket (L= Itinerary Receipt or I = Interface is mandatory)

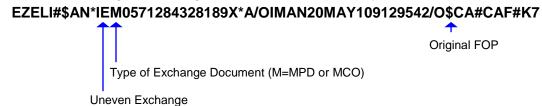
2. Uneven Exchange with Interface



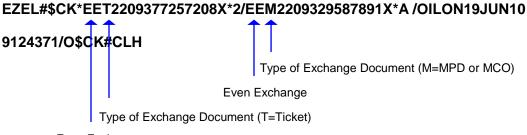
3. Even Exchange - Exchange Document MPD (full payment with MCO)



4. Uneven Exchange - Exchange Document MPD (part payment with MPD)



5. Even Exchange with Multiple Exchange Documents




Even Exchange

#### 6. Uneven Exchange with Conjunction Tickets

# EZEI#\$CA\*IET0812844662288X\*34-289/OILON4JUN109123456/O\$CK#CQF#K7 Coupons Conjunction 3 & 4 ticket

#### 7. Uneven Exchange and Original Document Number (not 1<sup>st</sup> reissue) EZEI#\$CA\*IET0812844662320X\*A/ODT0819027592047X/OILON04JUL109123456/O\$CK#CQF#K7



- Ticket numbers must be in logical sequence between 2 and 4 contiguous numbers (e.g. 999-002).
- Check digit and coupon number do not need to be added to the last conjunctive ticket number.
- A maximum of 4 conjunction tickets can be shown in the entry.
- Up to 3 document numbers may be used in one entry, separated with slashes, but only 2 of the 3 document numbers will print on the ticket.
- An exchange transaction should only be performed when the original ticket can no longer be voided.

#### AGENT REFUND VOUCHER RESULTING FROM TICKET EXCHANGE

**Example** Exchange before departure, new fare is lower. The difference must be refunded to the passenger in the form of an ARV.

The following ticket has been issued:

```
1.1UANHEST/MARISKAMRS*ADT

1 EK 146Y 15SEP WE AMSDXB HK1 1530 2359 /0 $ E

2 EK 506Y 18SEP SA DXBBOM HK1 0935 1400 /0 $ E

3 EK 505Y 120CT TU BOMDXB HK1 0945 1115 /0 $ E

4 EK 145Y 150CT FR DXBAMS HK1 0825 1330 /0 $ E
```

```
TKT NBR: 1769010792608
                            NAME:UANHEST/MARISKAMRS
ORIG/DEST: AMS/AMS NBR OF TKTS ISSUED: 1
                                             TTL NBR OF SEGS: 04
CP N FRM/TO A/L FLT COS DATE
                                                              S
                                   TIME
                                         ST FBC
01-0 AMS DXB EK
                  0146 Y
                         15SEP10
                                  330P OK YRTNL1
                                                    /15SEP
                                                              o
                                            ΝV
02-0 DXB BOM EK
                  05 06 Y
                          18SEP10
                                    935A OK YRTNL1
                                            ΝV
                                                    /15SEP
                                                             0
03-0 BOM DXB EK
                                    945A OK YRTNL1
                  05 05 Y
                          120CT10
                                                    /15SEP
                                                             0
                                            NU
04-0 DXB AMS EK
                  0145 Y
                          150CT10
                                    825A OK
                                            YRTNL1
                                            ΝV
                                                    /15SEP
                                                             0
                  **ENDORSEMENT/FARE CALCULATION**
ER:NON-END/SKYWARDS FLEX//VALID ON EK/DTE CHGE FOC//
                                         FARE CALC INDICATOR: 9
FARE CALCULATION:
AMS EK DXB EK BOM 839.49EK DXB EK AMS 839.49 1S59.96NUC 1738.94
END ROE.833831EK XT12.94CJ33.50AE10.59IN4.68WO
                   **FARE BREAKDOWN/FOP/TOUR CODE**
*TKT FARE DATA*
                        *AUDITOR*
                      BASE: EUR
 BASE: EUR
           1450.00
                                1450.00
  TAX: RN
             14.59
                       TAX: RN
                                   14.59
              2.00
                       TAX: UU
  TAX: UU
                                    2.00
  TAX: XT
                       TAX: XT
             61.71
                                   61.71
                       TTL:EUR
  TTL:EUR
          1528.30
                                1528.30
```

The passenger does not want to make a stopover anymore in DXB on the inbound segment.

- Step 1: Retrieve the original fare, using the historical ticketing dates. For example: **4FAMSBOM09JUN1015SEP10-EK** 
  - ·
- Step 2: Check the historical penalty and endorsement paragraphs (4F.R5#PEN) en (4F.R5#END)

# PENALTIES CHANGES ANY TIME CHANGES PERMITTED FOR REISSUE/REVALIDATION. NOTE REBOOKING/REISSUES PERMITTED ANYTIME AT NO CHARGE AND CAN BE DONE BY THE ORIGINAL ISSUING AGENT OR EK OFFICE ONLY.

- **Step 3:** If the Fare Notes allow the change, but the new fare / route is different or a change fee is applicable the ticket **cannot** be revalidated.
- **Step 4:** Book the new flights.
- **Step 5:** Cancel the original flights and save the booking file.

```
1P- 72U98U
1.1UANHEST/MARISKAMRS*ADT
1 EK 146Y 15SEP WE AMSDXB HK1 1530 2359 /0 $ E
2 EK 506Y 18SEP SA DXBBOM HK1 0935 1400 /0 $ E
3 EK 505Y 12OCT TU BOMDXB HK1 0945 1115 /0 $ E
4 EK 145Y 13OCT WE DXBAMS HK1 0825 1330 /0 $ E
```

- **Step 6:** Auto price the new booking and adjust the Ticket Record.
  - 4P\*
  - 4/@R
  - 4/L-ADT-4/L-ADT-AMS EK DXB EK BOM 839.49EK X/DXB EK AMS 839.49NUC1678.98 END ROE.833831EK
  - 4/RF-ADT-EUR1400.00#EVEUR#XRN14.59PD#XVV2.00PD#XCJ12.94PD #XAE16.75PD#XIN10.59PD#XWO4.68PD#ANOADC
  - 4/ODAMSAMS
  - 4/
- Step 7: Save the PNR (ER)

#### Step 8: Display, complete and file the initial AUTOMATED MCO template

```
MCO 01/PAGE 1 OF 1
                    *MISCELLANEOUS CHARGE ORDER*
                                                          >UIEW
TO (EMIRATES
AT (AMSTERDAM
                                                RFIC (K)
TYPE OF SUC (AGENT REFUND VOUCHER
                                          COMM (P) (
ISO (EUR) FARE(
                                FARE PER PSGR (Y) Y/N
ISO (
                                     BSR (
        ) EQUIV FARE (
MCO TFC CDE ( ) MCO TFC AMT (
                                          TOTAL
VALIDATING CARRIER (
                       ) TOUR CODE (
DATE #01JUL10# SID #XBL # AGT #BB # ADDL MCO TFC ( )
                                                         DATA (X)
MCO (2) 1-ORIGINAL ISSUE 2-AGENT REFUND VOUCHER
ACTION (F) F/FILE E/EXIT D/DELETE H/HELP
```

#### **Step 9:** Display, complete and file the **OPTIONAL DATA** template:

```
MCO 01/PAGE 2 OF 2 ***OPTIONAL DATA***

FOP APUL CDE
FOP2 APUL CDE2
FOP AMT FOP2 AMT
ENDORSEMENT (REFUNDABLE BY ISSUING AGENT ONLY

)
ISSUED IN CONNECTION (

REMARK (

)

TKT TAXES
ACTION (F) F/FILE B/BACK E/EXIT H/HELP
```

#### MCO RECORD CREATED - WILL BE STORED AT END TRANSACTION

#### **Step 10:** End and Retrieve the PNR

- **Step 11:** Issue the new ticket and MCO for the passenger. Include the following information:
  - MCO number
  - New Form of Payment
  - Type of Exchange, Even (EE) or Uneven (IE).
  - Exchange Document Information, Ticket (**T**)
  - Original Issue
  - Original Document Number
  - Original Form of Payment

>EZEM#M1#\$AN\*EET1769010792608X\*A/OIAMS01JUL109984568/O\$CA#CEK

# **ELECTRONIC TICKET EXCHANGE REVERSE**

HELP ETEXCHREF, INFO ETEXCHREV

Worldspan provides the ability for agencies to "undo" or cancel/reverse exchange Electronic Ticket transactions as long as the request is made on the same day as the original transaction and the validating carrier and reporting settlement plan supports the reversal functionality.

At present there are only seven airlines that support the Electronic Ticket reversal functionality. They are:

KM - Air Malta

AA - American Airlines
CO - Continental Airlines
CY - Cyprus Airways
DL - Delta Air Lines
UA - United Airlines
US - US Airways

An Electronic Ticket exchange reversal can be processed via the DDL or via the Electronic Ticket Coupon Status Display.

#### **ELECTRONIC TICKET EXCHANGE REVERSAL VIA DDL DISPLAY**

HELP DDV, INFO DDLPRI

Example: DAILY DOCUMENTATION LOG

DAILY DOCUMENTATION LOG
TRAVELPORT SERVICES LTD./ TRAINING LAB 9984568 30 JUN 10
ITEM GROSS P S A/L TKT NBR NET AMT PSGR NAME INVOICE
000001 0.00A EXE0169010792607 0.00 PLAAT/R
\*\*\*\*\* END OF REPORT \*\*\*\*\*

Entry: **DDER1** 

Response: CONFIRMED EXCHANGE REVERSAL

ITEM GROSS P S A/L TKT NBR NET AMT PSGR NAME INVOICE
0.00A XIE0169010792607 0.00 PLAAT/ROBE
APPROVAL OBTAINED - EXCHG REVERSAL - SAC 00163F78058628

Example: DAILY DOCUMENTATION LOG

DAILY DOCUMENTATION LOG
TRAVELPORT SERVICES LTD./ TRAINING LAB 9984568 30 JUN 10
ITEM GROSS P S A/L TKT NBR NET AMT PSGR NAME INVOICE
000001 0.00A XIE0169010792607 0.00 PLAAT/R
\*\*\*\*\* END OF REPORT \*\*\*\*\*

The status of the exchanged ticket is changed to **OPEN.** The new ticket has been voided.

<u>DESCRIPTION</u> <u>ENTRY</u>

Cancel/Reverse exchange:

DDL item number DDER10

Ticket number DDER0011234567890

Ticket number and IATA number DDER0011234567890\*1234567

A DDL must be displayed prior to making the exchange reverse entry.

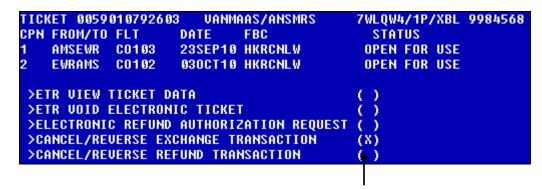
 ${}^{\#}$  The coupon status in the DDL must have a status of EX.

Multiple reversals can occur on a ticket within the same day time period.

It is not necessary to perform an Electronic Ticket exchange reversal in the DDL and the CSD.

#### ELECTRONIC TICKET EXCHANGE REVERSAL VIA COUPON STATUS DISPLAY

Example: COUPON STATUS DISPLAY



Type X and <enter>

Response: CONFIRMED EXCHANGE REVERSAL

ITEM	GROSS P	S A/	L TKT	NBR	NET	AMT	PSGR NAME	INVOICE
	0.00A	XIE08	59010	792603		0.00	<b>VANMAAS/AN</b>	
APPRO	VAL OBTAIN	ED – E	XCHG	REVERSAL				

The status of the **original ticket** is changed to **OPEN FOR USE**.

	TICH	ET 00591	01079260	2 VANM	AAS/ANSMRS	7WLQW4/1P/XBL	9984568			
	CPN	FROM/TO	FLT	DATE	FBC	STATUS				
ŀ	1	AMSEWR	CO103	23SEP10	HKRCNLW	OPEN FOR USE				
	2	EWRAMS	C0102	30SEP10	HKRCNLW	OPEN FOR USE				
	>ETR VIEW TICKET DATA ( )									
	>E1	R VOID E	ELECTRON	Γ	( )					
	>ELECTRONIC REFUND AUTHORIZATION REQUEST ( )									
	>CF	INCEL/REU	JERSE EX	( )						
	>Cr	INCEL/RE	JERSE REI	FUND TRAI	NSACTION	()				

The status of the **new ticket** is changed to **VOID**.

```
UANMAAS/ANSMRS
                                           7WLQW4/1P/XBL 9984568
TICKET 0059010792603
CPN FROM/TO FLT
                                             STATUS
                    DATE
                            FBC
                    23SEP10 HKRCNLW
                                            UOID
    AMSEWR C0103
                    030CT10 HKRCNLW
                                            VOID
    EWRAMS
            CO102
>ETR VIEW TICKET DATA
                                            )
 >ETR VOID ELECTRONIC TICKET
 >ELECTRONIC REFUND AUTHORIZATION REQUEST
 >CANCEL/REVERSE EXCHANGE TRANSACTION
                                             ١
 >CANCEL/REVERSE REFUND TRANSACTION
```

#### The \*ETA will show up as below.

```
ETA- ELECTRONIC TICKET ACKNOWLEDGEMENT/AUTHORIZATION
1.CO I 28JUN10 114928 ETR 0059010792602 - VANMAAS/ANSMRS
2.CO E 30JUN10 124608 ETR 0059010792602 - 523C030260344
3.CO I 30JUN10 124608 ETR 0059010792603 - VANMAAS/ANSMRS
4.CO XI 30JUN10 130126 ETR 0059010792603 - VANMAAS/ANSMRS
```

I = Original Issue E = Exchanged

XI = Exchange Reverse

- The coupon status display must be **Open for Use** or **Airport Control**
- Multiple reversals can occur on a ticket within the same day time period.

#### Other document updates reflecting exchange cancel/reversal include:

- Electronic Ticket Authorization/Acknowledgement (ETA). See INFO ETA.
- Daily Documentation Log (DDL). See INFO DDLPRI.
- Daily Activity Report (DDP). See INFO DDP
- Daily Void Report (DDN). See INFO DDN
- Documentation History. For Electronic Exchange reversals the code EXREV appears after the
  document field and before the form of payment field. It contains the time stamp of the reversal
  the time stamp appears only on the new issue ticket. See INFO DH FULL
- It is not necessary to perform an Electronic Ticket exchange reversal in the DDL and the CSD.